

Contents

About Us	3
Our Latest System	4
Our Two Solutions	5
Benefits	6
Containment 101	7
Products in Use	8
GSA Approved Vendor	16
RealWall	17
LiteBarrier	22
Accessories	28
Ceilings	33
SKU Listings	34



Leading the Market

in Modular Temporary Containment

Modular reusable containment is the fastest-growing segment of temporary containment and there are two types; sound attenuating and lightweight. STARC pioneered the sound attenuating category of modular containment with its original system, now called RealWall, and is still the only company that offers a solution that reduces renovation noise. With the introduction of STARC's highly durable lightweight system, called LiteBarrier, STARC now offers the premier containment solutions in both categories.

Top companies, contractors and healthcare facilities in all 50 states and multiple countries trust STARC Systems to deliver great looking, easy-to-use, and exceptionally durable reusable temporary containment solutions. Both RealWall and LiteBarrier feature innovative design, superior engineering and are supported by best-in-class customer service.



NEW!

Introducing LiteBarrier™

The Most Durable Solution in **Lightweight Containment**

We Have Containment Covered

Only STARC offers two superior solutions.



RealWall™

Trusted by leading facilities, STARC's original award-winning system is the unmatched temporary containment solution.

BENEFITS:

- Real wall appearance & stability
- Reduces renovation noise up to 50%
- Unmatched durability
- Fast, easy, disruption-free installation

IDEAL FOR:

- Projects that need sound attenuation & a disruption-free installation
- Long term installations where superior durability and stability are paramount
- Projects needing a great looking real wall appearance
- Renovations in highly visible & sensitive areas



LiteBarrier[™]

The latest offering from STARC and designed to be the superior choice in the lightweight containment category.

BENEFITS:

- More durable than polycarbonate
- Great looking
- Lower up-front costs
- Attaches to both RealWall & polycarbonate systems

IDEAL FOR:

- Projects needing a great looking, lightweight, lower-priced solution
- Phases requiring a quick turnaround & frequent reconfiguration
- Customers who want the most durable lightweight containment option for years of reuse
- Customers needing to complement their current containment inventory

Multiple Solutions Offering an

Unmatched Portfolio of Benefits



Superior Durability

Built to last, STARC's containment systems are the most durable in their market segment.



Great Looking

With a sleek, clean appearance, both systems look great and blend into the existing environment.



Fast Installation

With one tool, 100' of wall can be installed in an hour or less, saving time and money between phases.



Cost Savings

The systems pay for themselves after just 3-5 uses, virtually eliminating future containment costs.



Full Range of Accessories

STARC provides a full range of highly engineered accessories that solve any containment challenge.



Exceeds ICRA Class IV Requirements

Both containment systems exceed ICRA Class IV requirements when installed properly.



Exceeds ASTM E-84 Requirements

Both systems have been tested and rated for ASTM E-84 Class A performance for smoke and fire spread.



Reusable & **Waste Reducing**

The exceptionally durable systems can be reused and reconfigured on hundreds of jobs for years, reducing waste.

Containment

See how STARC compares to other containment options.

Renovation and construction projects can create dust, debris, noise, waste and a host of other problems ranging from unsightly appearances to unsafe pathogens. This creates a need for temporary containment – a means of keeping job sites separate from occupied environments and areas that need to remain active and operational. There are several options available, but only STARC has the most advanced, most innovative temporary containment systems on the market.


				9	
Real Wall Appearance	RealWall™	LiteBarrier [™]	Drywall 🗸	Polycarbonate	Plastic Sheeting
Sound Attenuation	~				
Great Looking	~	~	~		
Exceptional Durability	~	~			
Superior Stability	~		~		
Lightweight		~		~	~
Easy, Fast & Knobless Installation	~	~			
Full Range of Accessories	~	~			
Reusable & Waste Reducing	~	V		~	
Years of Ongoing Savings	~	~			
Exceeds ICRA Class IV Requirements	~	~	~	~	
ASTM E-84 Class A Fire & Smoke Rated	~	~	~	~	



Products in Use

Containment solutions for any renovation job.

STARC is eliminating the disruption of renovation at some of the biggest and busiest healthcare facilities and commercial sites across the country.



Healthcare

Healthcare facilities must always provide a high level of care, even if they're undergoing renovations. That's why top hospitals and contractors in all 50 states trust STARC to protect patients and staff from construction dust and infectious pathogens.

All our great looking panels exceed ICRA Class IV requirements when installed properly and are easy to clean and sanitize. Plus - between RealWall's ability to reduce noise by up to 50% and LiteBarrier's quick and easy installation – STARC eliminates renovation disturbances and improves patient satisfaction.

"We want people to know we are using STARC walls and it's a superior ICRA product."

FACILITY MANAGER

Healthcare Project Executive **DPR** Construction



Abbott Northwestern Hospital



Sidney & Lois Eskenazi Hospital


"This is the best solution I have seen for keeping the patient population protected from noise, dust and any other $potentially\ hazardous\ materials\ during$ renovations in a hospital environment."

DANIELA SKALINA

Infection Control Director Central Maine Medical Center



Aurora Sinai Medical Center



St. Mary's Health System





OA Centers for Orthopaedics



Massachusetts General Hospital

"Patients and employees don't realize there's renovation work going on. They think it's just part of the building. That's important in healthcare."

DUSTIN CLEMENT

Superintendent Suffolk Construction





Sky Harbor International Airport



Oxford Networks



Oxford Networks


Airports

There's always something to hide away at airports, whether it's the construction of new facilities, renovating passenger areas, or creating new spaces for staff. STARC Systems keeps unsightly and loud renovations away from travelers and can be easily moved to the next location and reused. Plus, clients can add custom graphics, information or advertising to our great looking panels.

Data Centers

Just a little dust or debris can critically damage servers and destroy massive amounts of valuable data. So when renovations occur around technical equipment, STARC Systems is the clear containment solution. Whereas cage systems to separate servers are unsightly and allow dust and debris in, STARC panels look great and can create an airtight seal.





Verrill Dana Law Firm



University of Pittsburgh Scaife Hall

Corporate Offices

Work must go on – even when there are renovations. That's why STARC is a great choice for corporate offices. Great looking panels are perfect for highly visible areas like lobbies and RealWall's ability to reduce noise by up to 50% helps construction go unnoticed by employees and clients. Because contractors can quickly, easily and quietly put up 100 feet of wall in under an hour, disruptions to day-to-day operations are minimal.

"We know our STARC panels will last us for a number of years and we can use STARC on hundreds of projects."

JERRY BAKER

Executive Director of Construction W.E. Bowman Construction



WeWork Space



University of Michigan



Northeastern Library

Life Sciences

Labs and research facilities contain sensitive – and sometimes dangerous – samples. This makes containing renovation dust and infection control a top priority, which makes STARC Systems the top choice for containment. All our panels exceed ICRA Class IV requirements, and our negative air panels can prevent contaminants moving from space to space.

Education

Schools have a lot going on and it is sometimes necessary to do construction during the school year or to block off classrooms for renovation. STARC Systems allows for work to be done without disrupting the school day. Our systems are built to be rugged, stable and durable, so getting banged into by contractors, staff or students won't put a dent in them.

Hospitality

Happy guests are the lifeblood of the hospitality industry. Ensuring that they aren't bothered by construction noise or dust from renovations is essential. Whether it's emergency construction or a longer-term project, STARC Systems allows work to occur out of sight without disrupting guests and staff.

Anterooms

Anterooms are negative air environments where workers have to pass through on their way between a renovation site and a sensitive, patient occupied area. By preventing contaminated air, dust and potentially deadly airborne pathogens from flowing out, anterooms are essential in keeping patients and staff safe during construction and renovation projects. By using STARC negative air panels, ceilings, and accessories, hospitals can quickly and easily construct anterooms wherever and whenever they need them.





GSA Approved Vendor

STARC Systems is an approved U.S. General Services Administration vendor and has already proven itself on construction projects at several VA hospitals. Its unmatched durability and ability to be used across multiple applications makes STARC the ideal containment solution for U.S. government facilities and contractors.

NAICS Codes

236210

Industrial Building Construction

236220

Commercial and Institutional Building Construction

238310

Drywall and Insulation Contractors

Prefabricated Metal Building and Component Manufacturing

337215

Showcase, Partition, Shelving, and Locker Manufacturing

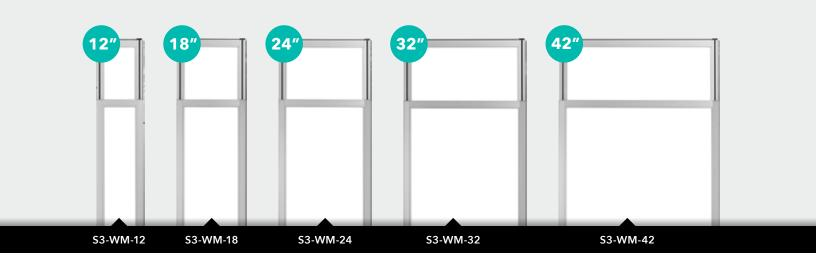
GSA Contract Number 47QSWA19D0091

DUNS Number 063616368

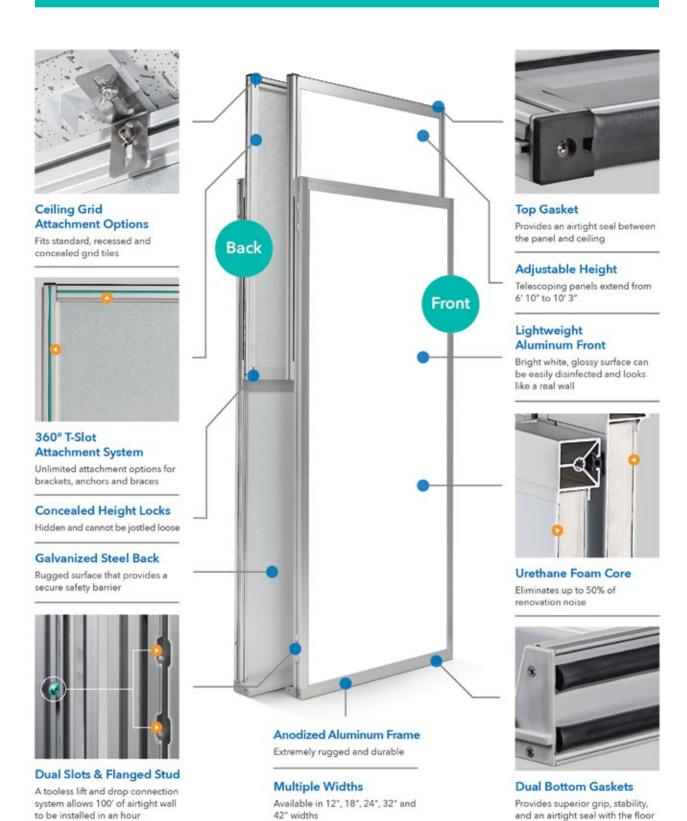




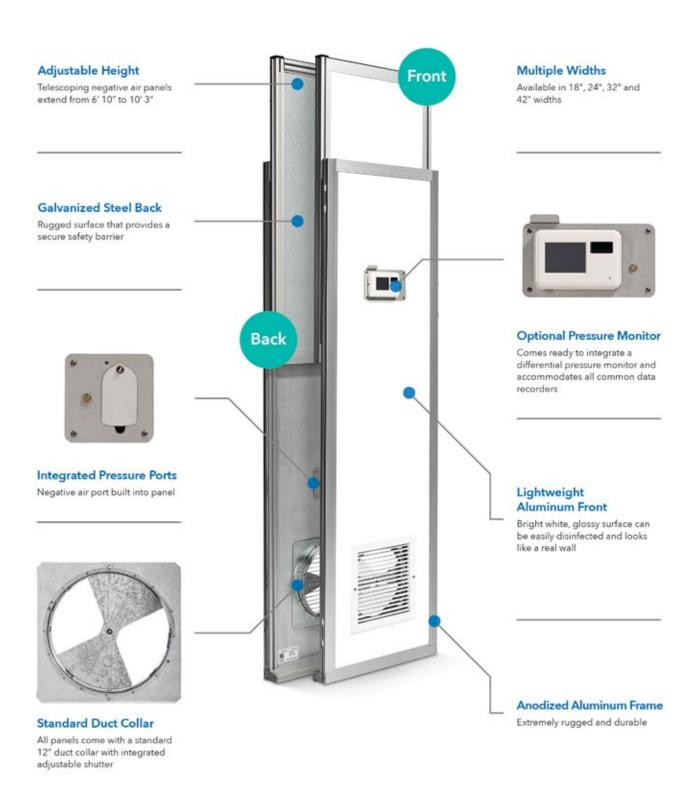
Multiple widths that offer unlimited configuration options.



RealWall™ Fully Adjustable Panels




RealWall™ Fully Integrated Negative Air Panels



RealWall™ Rugged Hinged & Sliding Doors





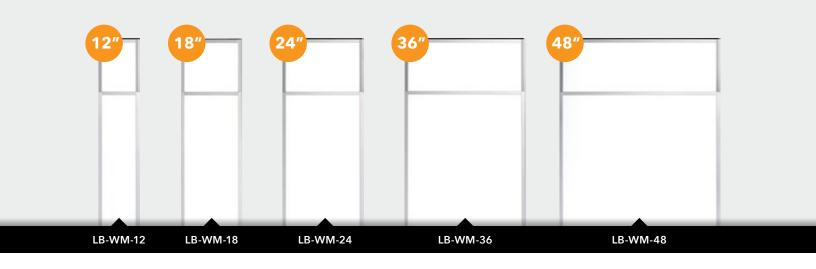
STARC's LiteBarrier™ System

STARC's new lightweight temporary containment system.

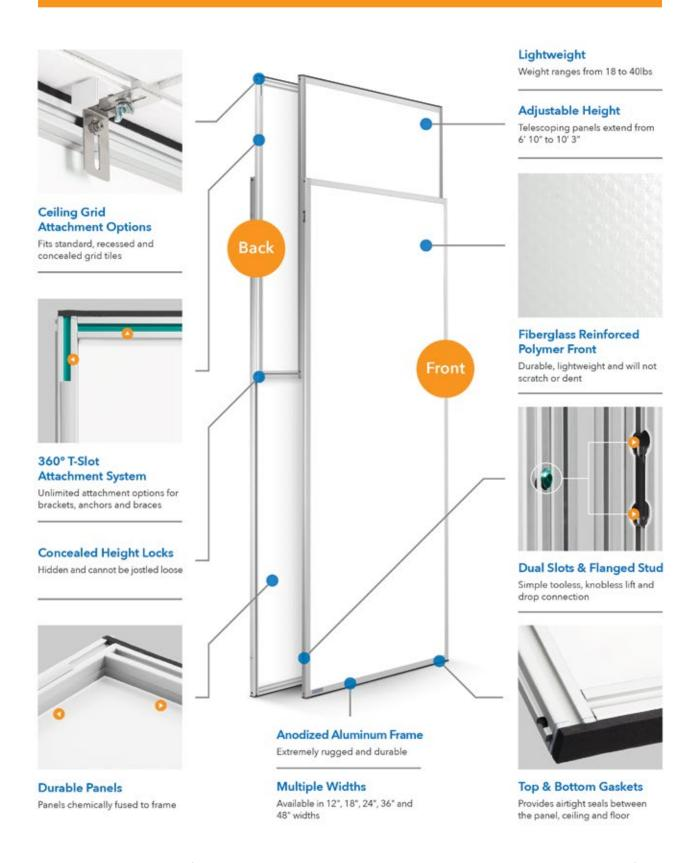
PANEL CROSS-SECTION

Polymer Panel

Multiple widths that offer unlimited configuration options.




LiteBarrier™ Lightweight & Durable Panels



LiteBarrier™ Fully Integrated Negative Air Panels



LiteBarrier™ Versatile Hinged Doors



Lightweight Containment Comparison

There are several options for lightweight containment, but only one clear cut choice. See how LiteBarrier stacks up against polycarbonate plastic systems and why it's the premier lightweight containment solution.

		42
	LiteBarrier™	Palvas da sasta
Superior Durability	Litebarrier	Polycarbonate
Easy, Knobless Installation	~	
Great Looking	~	
Highly Engineered Design	~	
Full Range of Accessories	~	
Years of Ongoing Savings	~	
Compatible with Other Containment Systems	~	
Lightweight	~	~
Exceeds ICRA Class IV Requirements	~	~
Exceeds ASTM E-84 Requirements	✓	~
Reduced Environmental Waste	~	~





Flexible Corner

Containment Challenge

Irregular job site configurations or layouts that contain several peculiar angles or curved walls.

STARC Solution

Flexible corners telescope with the panel, provide an airtight seal and can form inside or outside corners ranging from 15° to 90°. Using multiple flexible corners allows for the creation of curved walls.

RW S1-FC



■ LB-FC



Wall Interface

Containment Challenge

Customizing temporary containment to create an airtight seal between the edge of the system and the wall or dealing with existing non-plumb walls.

STARC Solution

Attaching to either the left or right side of the panel, the wall interface telescopes both horizontally and vertically to create an airtight seal, filling the gap between the panel's edge and the existing wall.

10' 3" Left: **S1-LWI** 10' 3" Right: **S1-RWI** 12' Left: S1-LWI-12

12' Right: **\$1-RWI-12**

10' 3" Left: **LB-LWI** 10' 3" Right: **LB-RWI**



Filler Panel


Containment Challenge

Wall irregularities and obstacles like handrails or heating units that make it difficult to create an airtight seal.

STARC Solution

Filler panels that can be easily customized in the field to fit around wall irregularities and then attached to a STARC panel to create an airtight seal.

10′ 3″: **S1-FP** 12': **S1-FP12** 10' 3" Left: LB-LFP 10' 3" Right: **LB-RFP**



Floor Brace

Containment Challenge

Tall, open spaces that make attaching containment walls to a ceiling impractical.

STARC Solution

Connecting via the panel's 360° attachment system, STARC floor braces provide two points of contact when ceiling attachments aren't possible.

To keep panels secure and anchored in place, each floor brace must be anchored to the floor or attached to a 2" x 6" piece of wood that is then weighted down with multiple heavy objects such as sandbags.

RW S1-FPB

LB-FPB



Ceiling Brace

Containment Challenge

Ceilings that exceed standard heights, yet must be used to secure and anchor containment walls.

STARC Solution

Ceiling braces extend 2' to 6' beyond the top of the telescoping panel to reach taller ceilings. One end easily connects to the panel's 360° attachment system and the other is securely anchored to the ceiling, providing the panel with stability.

RW	24" Long:	S1-TB24
	36" Long:	S1-TB36
	48" Long:	S1-TB48
	72" Long:	S1-TB72

24" Long: LB-TB24 36" Long: LB-TB36 48" Long: **LB-TB48** 72" Long: LB-TB72



Panel Cart

Containment Challenge

Projects spanning multiple phases or locations and requiring the constant disassembling, storage, moving, and reassembling of containment walls.

STARC Solution

Panel carts that safely, securely and easily transport and store up to 8 RealWall 42" panels (28 linear feet) or 14 LiteBarrier 48" panels (56 linear feet). They come standard with 5" locking, swivel casters and can be upgraded to 8" casters for easier handling across ramps and loading into trucks.

RW S1-MC



LB S1-MC



'T' Intersection

Containment Challenge

Job sites that require walls to go around corners or need multiple containment walls to connect at one point.

STARC Solution

The 'T' Intersection allows for multiple panels to connect to each other at a 90° angle.

Left: S1-OT-L Right: S1-OT-R

LB Left: LB-OT-L Right: LB-OT-R



Panel Top Air Duct

Containment Challenge

Sensitive areas where a negative air environment is needed but renovation dust on the floor must be left undisturbed.


STARC Solution

A ceiling exhaust port that vents air away from the floor to minimize disturbing dust and pathogens.

24" Wide: **S3-TAD-24** 32" Wide: **S3-TAD-32**



LiteBarrier to RealWall Adapter



LiteBarrier to Polycarbonate Adapter

LiteBarrier Adapters

Containment Challenge

Situations where multiple containment products are being used, or when expanding existing containment inventory with another product.

STARC Solution

Two specialized adapters: one that creates an airtight seal between LiteBarrier and RealWall and another that enables LiteBarrier to connect with polycarbonate systems.



RW LB-S3



LB-PC



A new accessory compatible with RealWall and LiteBarrier.

STARC has your next project covered in a whole new way. Our new, lightweight dust barrier ceilings are a great solution for constructing anterooms, corridor tunnels, free-standing rooms or for working in environments with extremely high ceilings.

Particularly useful in healthcare, data centers, atriums, airports and manufacturing, STARC Coroplast ceilings create an airtight seal that exceeds ICRA Class IV and ASTM E-84 requirements. A simple mounting system makes for fast installation and the standard opaque white ceiling panels have options for translucent polycarbonate and LED rope lighting.



DIMENSIONS

- 24" & 48" widths
- 3'6"-7' (short) to 7'-12' (long) lengths

WORKS WITH

- RealWall
- LiteBarrier
- Existing Grid Systems

OPTIONS

- Opaque
- Translucent

RealWall™ SKU Listings

NAME	DETAILS	SKU
PANELS 12" Panel	12" W; 10'-3" max ht.	S3-WM-12
18" Panel	18" W; 10'-3" max ht.	S3-WW-18
24" Panel	24" W; 10'-3" max ht.	S3-WM-24
32" Panel	32" W; 10'-3" max ht.	S3-WM-32
42" Panel	42" W; 10'-3" max ht.	S3-WM-42
PANELS WITH GLAS		35 WW 42
12" Panel	12" W; 1/4" tempered clear glass upper; 10'-3" max ht.	S3-WM-12-UG
18" Panel	18" W; 1/4" tempered clear glass upper; 10'-3" max ht.	S3-WM-18-UG
24" Panel	24" W; 1/4" tempered clear glass upper; 10'-3" max ht.	S3-WM-24-UG
32" Panel	32" W; 1/4" tempered clear glass upper; 10'-3" max ht.	S3-WM-32-UG
42" Panel	42" W; 1/4" tempered clear glass upper; 10'-3" max ht.	S3-WM-42-UG
12' PANELS		
12" Panel	12" W; 12' max ht.	S3-WM12-12
18" Panel	18" W; 12' max ht.	S3-WM12-18
24" Panel	24" W; 12' max ht.	S3-WM12-24
32" Panel	32" W; 12' max ht.	S3-WM12-32
42" Panel	42" W; 12' max ht.	S3-WM12-42
NEGATIVE AIR PANE		
	18" W; 12" duct vent with adjustable shutter; 10'-3" max ht.	S3-AIR-18
	24" W; 12" duct vent with adjustable shutter; 10'-3" max ht.	
32" Negative Air Panel	· · · · · · · · · · · · · · · · · · ·	
42" Negative Air Panel	•	S3-AIR-42
Recording Digital	Single room, wall mounted, recording digital differential	
Pressure Monitor	pressure monitor	S1-RPM-RT1
12' NEGATIVE AIR F		
	18" W; 12" duct vent with adjustable shutter; 12' max ht.	S3-AIR12-18
24" Negative Air Panel	·	S3-AIR12-24
32" Negative Air Panel	32" W; 12" duct vent with adjustable shutter; 12' max ht.	S3-AIR12-32
42" Negative Air Panel	42" W; 12" duct vent with adjustable shutter; 12' max ht.	S3-AIR12-42
PANEL ACCESSORIE		
15°-90° Flexible Corner	Allows for 15° to 90° of flexibility; 12' max ht.	S1-FC
Left Wall Interface	The extendable module creates a seal with the wall from	S1-LWI
Leit Wall Interface	2 3/4" to 4 1/2"; 10'-3" max ht.	31-LVVI
Right Wall Interface	The extendable module creates a seal with the wall from 2 $3/4$ " to 4 $1/2$ "; $10'$ -3" max ht.	S1-RWI
12' Left Wall Interface	The extendable module creates a seal with the wall from 2 3/4" to 4 1/2"; 12' max ht.	S1-LWI-12
12' Right Wall Interface	The extendable module creates a seal with the wall from 2 3/4" to 4 1/2"; 12' max ht.	S1-RWI-12
Filler Panel Kit	Allows for a custom width wall interface, or use it to seal around wall protrusions like handrails; 10'-3" max ht.	S1-FP
12' Filler Panel Kit	Allows for a custom width wall interface, or use it to seal	S1-FP12
In-line Filler Panel Kit	around wall protrusions like handrails; 12' max ht. Allows for a custom width panel in-line between 2 wall	S3-IFP
12' In-line Filler	modules; Includes 12" Coroplast material; 10'-3" max ht. Allows for a custom width panel in-line between 2 wall	S3-IFP12
Panel Kit Left 'T' Intersection	modules; Includes 12" Coroplast material; 12' max ht. The module allows for a 90° mating of panels	S1-OT-L
	(white panel front shows to the left) The module allows for a 90° mating of panels	
Right 'T' Intersection	(white panel front shows to the right) Allows for additional connection & seal for an	S1-OT-R
Inside 'T' Connector Kit	intersecting panel on the construction side A ceiling exhaust port for 24" negative air panels;	S3-IT
24" Panel Top Air Duct	Pressure ports not included A ceiling exhaust port for 32" negative air panels;	S3-TAD-24
32" Panel Top Air Duct	Pressure ports not included	S3-TAD-32
HINGED DOORS	40"	00.110.40
42" Hinged Door	42" W; Handleset & closer not included	S3-HD-42
42" Hinged Door with Schlage Lever Handleset	42" W; Schlage handleset & Yale closer	S3-HD-42H
42" Hinged Door with Schlage Electronic	42" W; Schlage electronic pushbutton handleset, key override & closer	S3-HD-42E
Handleset 42" Hinged Door with	42" W; KABA mechanical pushbutton handleset, key	00.11=
KABA Mechanical Handleset	override & closer	S3-HD-42M
42" Hinged Door with Crash Bar	42" W; Crash bar operator with key override & Yale closer	S3-HD-42CB
54" Hinged Door	54" W; handleset & closer not included	S3-HD-54
54" Hinged Door 54" Hinged Door	VV, Handleset & Closer Hot Included	JJ-1 1D-J4
with Schlage Lever Handleset	54" W; Schlage handleset & Yale closer	S3-HD-54H
54" Hinged Door with Schlage Electronic Handleset	54" W; Schlage electronic pushbutton handleset, key override & closer	S3-HD-54E
54" Hinged Door with KABA Mechanical Handleset	54" W; KABA mechanical pushbutton handleset, key override & closer	S3-HD-54M
54" Hinged Door with Crash Bar	54" W; Crash bar operator with key override & Yale closer	S3-HD-54CB
	TH GLACC	
HINGED DOORS WI		C3 HD 40111.
HINGED DOORS WI' 42" Hinged Door with Vision Panel 54" Hinged Door	42" W; Vision panel, Schlage handleset & Yale closer 54" W; Vision panel, Schlage handleset & Yale closer	S3-HD-42H-VF S3-HD-54H-VF

NAME	DETAILS	SKU
12' HINGED DOORS		C2 HD12 42
42" Hinged Door 42" Hinged Door	42" W; Handleset & closer not included; 12' max ht.	S3-HD12-42
with Schlage Lever Handleset	42" W; Schlage handleset & Yale closer; 12' max ht.	S3-HD12-42H
54" Hinged Door 54" Hinged Door	54" W; Handleset & closer not included; 12' max ht.	S3-HD12-54
with Schlage Lever Handleset	54" W; Schlage handleset & Yale closer; 12' max ht.	S3-HD12-54H
SLIDING DOORS 42" Sliding Door with	42" W; ICU latch, locking deadlatch, key cylinder &	C2 CD 40
Deadlatch 42" Sliding Door with	thumb turn	S3-SD-42
Adams Rite Electronic Lockset	42" W; ICU latch & Adams Rite electronic pushbutton entry lockset	S3-SD-42E
54" Sliding Door with Deadlatch	54" W; ICU latch, locking deadlatch, key cylinder & thumb turn	S3-SD-54
54" Sliding Door with Adams Rite Electronic	54" W; ICU latch & Adams Rite electronic pushbutton entry lockset	S3-SD-54E
Lockset 12' SLIDING DOORS	•	
42" Sliding Door with	42" W; ICU latch, locking deadlatch, key cylinder &	S3-SD12-42
Deadlatch 42" Sliding Door with	thumb turn; 12' max ht.	
Adams Rite Electronic Lockset	42" W; ICU latch & Adams Rite electronic pushbutton entry lockset; 12' max ht.	S3-SD12-42E
54" Sliding Door with Deadlatch 54" Sliding Door with	54" W; ICU latch, locking deadlatch, key cylinder & thumb turn; 12' max ht.	S3-SD12-54
Adams Rite Electronic Lockset	54" W; ICU latch & Adams Rite electronic pushbutton entry lockset; 12' max ht.	S3-SD12-54E
DOOR ACCESSORIE	S	
Schlage Lever Handleset	Comes with a standard key cylinder & satin chrome finish	S3-SHS
SFIC Schlage Lever Handleset	Comes with a SFIC (BEST) cylinder configuration (key core not included) & satin chrome finish	S3-SHS-SFIC
KABA Mechanical Handleset	Hinged door KABA mechanical pushbutton entry handleset & key override	S1-H-MKEY
Schlage Electronic Handleset	Hinged door Schlage electronic pushbutton entry handleset & key override	S1-H-EKEY
Adams Rite Electronic Handleset	Sliding door Adams Rite electronic pushbutton entry handleset & key override	S1-S-EKEY
Replacement Key	Standard replacement key for all key cylinders (common code)	S1-REP-KEY
Control Key	For changing Schlage cylindrical key cylinders	S1-KEY
Yale Closer 42" Track Assembly	Hinged door Yale closer 42" sliding door track assembly	S1-HDC S3-SD-42T
54" Track Assembly	54" sliding door track assembly	S3-SD-54T
FLOOR, WALL, & CE Ceiling Grid Clip	9/16"-15/16" flush tile ceiling grid clip	S1-FGC
Ultraline Ceiling	Ultraline flush tile ceiling grid clip	S1-FGC-U
Grid Clip 15/16" Grid Clip	15/16" flush grid metal track grid clip	S1-GC1
15/16" Drop Tile Grid Clip	15/16" track & 1/4" drop tile metal track grid clip	S1-GC2
9/16" Grid Clip	9/16" flush grid metal track grid clip	S1-GC3
9/16" Drop Tile Grid Clip	9/16" track & 1/4" drop tile metal track grid clip	S1-GC4
Angle Bracket	Floor/wall angle bracket	S1-FWB
Dual Nut Angle Bracket	Dual nut floor/wall angle bracket	S1-AB
5/8" Offset Bracket Joiner Plate	5/8" offset drywall bracket & hardware Quad screw joiner plate	S1-BDW
Interface Bracket	Panel top drywall interface bracket	S1-JP S1-PTB
Floor Panel Brace	Braces panels to the floor when ceiling attachments are not possible	S1-FPB
24" Diagonal Brace	24" long panel top diagonal brace	S1-TB24
36" Diagonal Brace 48" Diagonal Brace	36" long panel top diagonal brace	S1-TB36 S1-TB48
72" Diagonal Brace	48" long panel top diagonal brace 72" long panel top diagonal brace	S1-1B48 S1-TB72
ADDITIONAL ACCES		
Screw & 'T' Nut	For brackets or accessories Comes with spare panel hardware, tools, 1" square foam	S1-STN
Tool Bag S3 Inter-Panel/Base	stock, & documentation EPDM replaceable extruded bulb gasket for the inter-	S1-TB
Gasket	panel/base; 25' roll Replaceable 2# Ester foam gasket for the panel top; 3/4"	S3-GIP
S1 Panel Page Gasket	X 1" X 108" roll	S1-GFT
S1 Panel Base Gasket	Replaceable EPDM foam gasket for the panel base; 1/4"	C1 CED
S3 Panel Ton Cashet	Replaceable EPDM foam gasket for the panel base; 1/4" X 3" X 50' roll Replaceable formed foam rubber gasket for the panel	S1-GFB
S3 Panel Top Gasket	X 3" X 50' roll Replaceable formed foam rubber gasket for the panel top; 25' roll	S3-GFT
'T' intersection Gasket	X 3" X 50' roll Replaceable formed foam rubber gasket for the panel	S3-GFT S1-GF2
'T' intersection Gasket S3 Inter-Panel Gasket	X 3" X 50' roll Replaceable formed foam rubber gasket for the panel top; 25' roll Replaceable 2" square foam gasket; 108" roll EPDM replaceable large bulb gasket for the inter-panel; 25' roll	\$3-GFT \$1-GF2 \$3-GIP2
'T' intersection Gasket S3 Inter-Panel Gasket Panel Spares Kit	X 3" X 50' roll Replaceable formed foam rubber gasket for the panel top; 25' roll Replaceable 2" square foam gasket; 108" roll EPDM replaceable large bulb gasket for the inter-panel;	S3-GFT S1-GF2

LiteBarrier™ SKU Listings

NAME	DETAILS	SKU
PANELS		
12" Panel	12" W; 10'-3" max ht.	LB-WM-12
18" Panel	18" W; 10'-3" max ht.	LB-WM-18
24" Panel	24" W; 10'-3" max ht.	LB-WM-24
36" Panel 48" Panel	36" W; 10'-3" max ht. 48" W; 10'-3" max ht.	LB-WM-36 LB-WM-48
NEGATIVE AIR PANE		LD-VVIVI-40
24" Negative Air Panel	24" W; 12" duct vent with adjustable shutter; 10'-3" max ht.	LB-AIR-24
Recording Digital Pressure Monitor	Single room, wall mounted, recording digital differential pressure monitor	S1-RPM-RT1
Digital Pressure Monitor	Digital differential pressure gauge	LB-DPM
PANEL ACCESSORIE	S	
15°-90° Flexible Corner	Allows for 15° to 90° of flexibility; 12′ max ht.	LB-FC
Left Wall Interface	The extendable module creates a seal with the wall from 5" to 6 $3/4$ ";10'-3" max ht.	LB-LWI
Right Wall Interface	The extendable module creates a seal with the wall from 5" to 6 3/4"; 10'-3" max ht.	LB-RWI
Left Filler Panel Kit	Allows for a custom width wall interface, or use it to seal around wall protrusions like handrails; 10'-3" max ht.	LB-LFP
Right Filler Panel Kit	Allows for a custom width wall interface, or use it to seal around wall protrusions like handrails; 10'-3" max ht.	LB-RFP
In-line Filler Panel Kit	Allows for a custom width panel in-line between 2 wall modules; Includes 12" Coroplast material; 10'-3" max ht.	LB-IFP
Left 'T' Intersection	The module allows for a 90° mating of panels (panel front shows to the left)	LB-OT-L
Right 'T' Intersection	The module allows for a 90° mating of panels (panel front shows to the right)	LB-OT-R
Inside 'T' Connector Kit	Allows for additional connection & seal for an intersecting panel on the construction side	LB-IT
STARC RealWall Adapter	Allows the STARC RealWall & LiteBarrier systems to have a left/right connection	LB-S3
Polycarbonate Adapter	Allows the STARC LiteBarrier system & a polycarbonate system to have a left/right connection	LB-PC
Replacement Coroplast Panels	Cut easily to fit over wall protrusions like handrails; It is ASTM E-84 Class A fire & smoked rated & exceeds ICRA Class IV requirements; 4' X 8' sheets	LB-CP
HINGED DOORS		
42" Hinged Door with Lever Handleset	42" W; Lever handleset & door closer	LB-HD-42H
42" Hinged Door with Schlage Electronic	42" W; Schlage electronic pushbutton handleset, key	LB-HD-42E
Handleset 54" Hinged Door with	override & closer	
Lever Handleset 54" Hinged Door with	54" W; Lever handleset & door closer	LB-HD-54H
Schlage Electronic Handleset	54" W; Schlage electronic pushbutton handleset, key override & closer	LB-HD-54E
DOOR ACCESSORIE	S	
Lever Handleset	Comes with a standard key cylinder & satin chrome finish	LB-HS
Schlage Electronic Handleset	Hinged door Schlage electronic pushbutton handleset, key override & closer	LB-HSE
Replacement Key	Standard replacement key for all key cylinders (common code)	S1-REP-KEY
FLOOR, WALL, & CE	HING ANCHODING ACCESSORIES	
	9/16"-15/16" flush tile ceiling grid clip	LB-FGC
Ultraline Ceiling		LB-FGC LB-FGC-U
Ultraline Ceiling Grid Clip	9/16"-15/16" flush tile ceiling grid clip	
Ceiling Grid Clip Ultraline Ceiling Grid Clip Angle Bracket Dual Nut Angle Bracket	9/16"-15/16" flush tile ceiling grid clip Ultraline flush tile ceiling grid clip	LB-FGC-U
Ultraline Ceiling Grid Clip Angle Bracket Dual Nut Angle Bracket	9/16"-15/16" flush tile ceiling grid clip Ultraline flush tile ceiling grid clip Floor/wall angle bracket	LB-FGC-U LB-FWB
Ultraline Ceiling Grid Clip Angle Bracket Dual Nut Angle Bracket Joiner Plate	9/16"-15/16" flush tile ceiling grid clip Ultraline flush tile ceiling grid clip Floor/wall angle bracket Dual nut floor/wall angle bracket Quad screw joiner plate Panel top drywall interface bracket	LB-FGC-U LB-FWB LB-AB
Ultraline Ceiling Grid Clip Angle Bracket Dual Nut Angle Bracket Joiner Plate Interface Bracket	9/16"-15/16" flush tile ceiling grid clip Ultraline flush tile ceiling grid clip Floor/wall angle bracket Dual nut floor/wall angle bracket Quad screw joiner plate Panel top drywall interface bracket Braces panels to the floor when ceiling attachments	LB-FGC-U LB-FWB LB-AB LB-JP
Ultraline Ceiling Grid Clip Angle Bracket Dual Nut Angle Bracket Joiner Plate Interface Bracket	9/16".15/16" flush tile ceiling grid clip Ultraline flush tile ceiling grid clip Floor/wall angle bracket Dual nut floor/wall angle bracket Quad screw joiner plate Panel top drywall interface bracket Braces panels to the floor when ceiling attachments are not possible	LB-FGC-U LB-FWB LB-AB LB-JP LB-PTB LB-FPB
Ultraline Ceiling Grid Clip Angle Bracket Dual Nut Angle Bracket Joiner Plate Interface Bracket Floor Panel Brace 24" Diagonal Brace	9/16".15/16" flush tile ceiling grid clip Ultraline flush tile ceiling grid clip Floor/wall angle bracket Dual nut floor/wall angle bracket Quad screw joiner plate Panel top drywall interface bracket Braces panels to the floor when ceiling attachments are not possible 24" long panel top diagonal brace	LB-FGC-U LB-FWB LB-AB LB-JP LB-PTB LB-FPB LB-FPB
Ultraline Ceiling Grid Clip Angle Bracket Dual Nut Angle Bracket Joiner Plate Interface Bracket Floor Panel Brace 24" Diagonal Brace	9/16".15/16" flush tile ceiling grid clip Ultraline flush tile ceiling grid clip Floor/wall angle bracket Dual nut floor/wall angle bracket Quad screw joiner plate Panel top drywall interface bracket Braces panels to the floor when ceiling attachments are not possible	LB-FGC-U LB-FWB LB-AB LB-JP LB-PTB LB-FPB
Ultraline Ceiling Grid Clip Angle Bracket Dual Nut Angle Bracket Joiner Plate Interface Bracket Floor Panel Brace 24" Diagonal Brace 36" Diagonal Brace 48" Diagonal Brace	9/16".15/16" flush tile ceiling grid clip Ultraline flush tile ceiling grid clip Floor/wall angle bracket Dual nut floor/wall angle bracket Quad screw joiner plate Panel top drywall interface bracket Braces panels to the floor when ceiling attachments are not possible 24" long panel top diagonal brace 36" long panel top diagonal brace	LB-FGC-U LB-FWB LB-AB LB-JP LB-PTB LB-FPB LB-FPB LB-TB24 LB-TB36
Ultraline Ceiling Grid Clip Angle Bracket Dual Nut Angle Bracket Joiner Plate Interface Bracket Floor Panel Brace 24" Diagonal Brace 36" Diagonal Brace 48" Diagonal Brace	9/16"-15/16" flush tile ceiling grid clip Ultraline flush tile ceiling grid clip Floor/wall angle bracket Dual nut floor/wall angle bracket Quad screw joiner plate Panel top drywall interface bracket Braces panels to the floor when ceiling attachments are not possible 24" long panel top diagonal brace 36" long panel top diagonal brace 48" long panel top diagonal brace 72" long panel top diagonal brace	LB-FGC-U LB-FWB LB-AB LB-JP LB-PTB LB-FPB LB-FPB LB-TB24 LB-TB36 LB-TB48
Ultraline Ceiling Grid Clip Angle Bracket Dual Nut Angle Bracket Joiner Plate Interface Bracket Floor Panel Brace 24" Diagonal Brace 36" Diagonal Brace 48" Diagonal Brace 72" Diagonal Brace	9/16".15/16" flush tile ceiling grid clip Ultraline flush tile ceiling grid clip Floor/wall angle bracket Dual nut floor/wall angle bracket Quad screw joiner plate Panel top drywall interface bracket Braces panels to the floor when ceiling attachments are not possible 24" long panel top diagonal brace 36" long panel top diagonal brace 48" long panel top diagonal brace 72" long panel top diagonal brace SORIES For brackets or accessories	LB-FGC-U LB-FWB LB-AB LB-JP LB-PTB LB-FPB LB-FPB LB-TB24 LB-TB36 LB-TB36
Ultraline Ceiling Grid Clip Angle Bracket Dual Nut Angle Bracket Joiner Plate Interface Bracket Floor Panel Brace 24" Diagonal Brace 36" Diagonal Brace 48" Diagonal Brace 72" Diagonal Brace Company of the Company of	9/16"-15/16" flush tile ceiling grid clip Ultraline flush tile ceiling grid clip Floor/wall angle bracket Dual nut floor/wall angle bracket Quad screw joiner plate Panel top drywall interface bracket Braces panels to the floor when ceiling attachments are not possible 24" long panel top diagonal brace 36" long panel top diagonal brace 48" long panel top diagonal brace 72" long panel top diagonal brace SORIES For brackets or accessories Comes with spare panel hardware, tools, 1" square foam stock, & documentation	LB-FGC-U LB-FWB LB-AB LB-JP LB-PTB LB-FPB LB-FPB LB-TB24 LB-TB36 LB-TB48 LB-TB72
Ultraline Ceiling Grid Clip Angle Bracket Dual Nut Angle Bracket Joiner Plate Interface Bracket Floor Panel Brace 24" Diagonal Brace 36" Diagonal Brace 48" Diagonal Brace 72" Diagonal Brace ADDITIONAL ACCES Screw & 'T' Nut	9/16".15/16" flush tile ceiling grid clip Ultraline flush tile ceiling grid clip Floor/wall angle bracket Dual nut floor/wall angle bracket Quad screw joiner plate Panel top drywall interface bracket Braces panels to the floor when ceiling attachments are not possible 24" long panel top diagonal brace 36" long panel top diagonal brace 48" long panel top diagonal brace 72" long panel top diagonal brace SORIES For brackets or accessories Comes with spare panel hardware, tools, 1" square foam stock, & documentation Replaceable EPDM foam gasket for the panel top or base; 1/4" X 1" X 25' roll	LB-FGC-U LB-FWB LB-AB LB-JP LB-PTB LB-FPB LB-FPB LB-TB24 LB-TB36 LB-TB48 LB-TB72 LB-STN
Ultraline Ceiling Grid Clip Angle Bracket Dual Nut Angle Bracket Joiner Plate Interface Bracket Floor Panel Brace 24" Diagonal Brace 36" Diagonal Brace 48" Diagonal Brace 72" Diagonal Brace 72" Diagonal Brace Topiagonal Brace ADDITIONAL ACCES Screw & 'T' Nut Tool Bag LB Panel Top/Base Gasket LB Inter-Panel Gasket	9/16".15/16" flush tile ceiling grid clip Ultraline flush tile ceiling grid clip Floor/wall angle bracket Dual nut floor/wall angle bracket Quad screw joiner plate Panel top drywall interface bracket Braces panels to the floor when ceiling attachments are not possible 24" long panel top diagonal brace 36" long panel top diagonal brace 48" long panel top diagonal brace 72" long panel top diagonal brace 5ORIES For brackets or accessories Comes with spare panel hardware, tools, 1" square foam stock, & documentation Replaceable EPDM foam gasket for the panel top or	LB-FGC-U LB-FWB LB-AB LB-JP LB-PTB LB-FPB LB-TB24 LB-TB36 LB-TB48 LB-TB72 LB-TB72 LB-TB72
Ultraline Ceiling Grid Clip Angle Bracket Dual Nut Angle Bracket Joiner Plate Interface Bracket Floor Panel Brace 24" Diagonal Brace 36" Diagonal Brace 48" Diagonal Brace 72" Diagonal Brace 72" Diagonal Brace Tolagonal Brace Tolagonal Brace Dultional Acces Screw & 'T' Nut Tool Bag LB Panel Top/Base Gasket	9/16".15/16" flush tile ceiling grid clip Ultraline flush tile ceiling grid clip Floor/wall angle bracket Dual nut floor/wall angle bracket Quad screw joiner plate Panel top drywall interface bracket Braces panels to the floor when ceiling attachments are not possible 24" long panel top diagonal brace 36" long panel top diagonal brace 48" long panel top diagonal brace 72" long panel top diagonal brace SORIES For brackets or accessories Comes with spare panel hardware, tools, 1" square foam stock, & documentation Replaceable EPDM foam gasket for the panel top or base; 1/4" X 1" X 25' roll EPDM replaceable large bulb gasket for the inter-panel;	LB-FGC-U LB-FWB LB-AB LB-JP LB-PTB LB-FPB LB-TB24 LB-TB36 LB-TB48 LB-TB72 LB-STN LB-STN LB-TB

Ceiling SKU Listings

•	•	
NAME	DETAILS	SKU
CEILING PANELS	24" M. 4! 10" to 12! 7" may outoning	CP-24
24" Ceiling Panel 24" Ceiling Panel	24" W; 6'-10" to 12'-7" max extension	
Extension	24" X 3'-4"; One extension panel only (requires two)	CS-24-E
24" Ceiling Center Panel	24" X 6'-10"; Center panel only	CS-24-C
48" Ceiling Panel	48" W; 6'-10" to 12'-7" max extension	CP-48
48" Ceiling Panel Extension	48" X 3'-4"; One extension panel only (requires two)	CS-48-E
48" Ceiling Center Panel	48" X 6'-10"; Center panel only	CS-48-C
CLEAR CEILING PAN	VELS	
24" Clear Ceiling Panel	$24\ensuremath{^{\prime\prime}}$ W; Translucent panel; 6'-10" to 12'-7" max extension	CP-24T
24" Clear Ceiling Panel Extension	24" X 3'-4"; One translucent extension panel only (requires two)	CS-24T-E
24" Clear Ceiling Center Panel	24" X 6'-10"; Translucent center panel only	CS-24T-C
48" Clear	48" W; Translucent panel; 6'-10" to 12'-7" max extension	CP-48T
Ceiling Panel 48" Clear Ceiling	48" X 3'-4"; One translucent extension panel only	
Panel Extension	(requires two)	CS-48T-E
48" Clear Ceiling Center Panel	48" X 6'-10"; Translucent center panel only	CS-48T-C
SHORT CEILING PAI	NELS	
24" Short Ceiling Panel	24" W; 3'-10" to 6'-10" max extension.	CP-24S
24" Short Ceiling Panel Extension	24" X 1'-10"; One short extension panel only (requires two)	CS-24S-E
24" Short Ceiling Center Panel	24" X 3'-10"; Short center panel only	CS-24S-C
48" Short Ceiling Panel	48" W; 3'-10" to 6'-10" max extension	CP-48S
48" Short Ceiling Panel Extension	48" X 1'-10"; One short extension panel only (requires two)	CS-48S-E
48" Short Ceiling	48" X 3'-10"; Short center panel only	CS-48S-C
Center Panel SHORT, CLEAR CEIL	ING PANELS	
24" Short, Clear		CD 24CT
Ceiling Panel	24" W; Translucent panel; 3'-10" to 6'-10" max extension 24" X 1'-10"; One short, translucent extension panel only	CP-24ST
Panel Extension	(requires two)	CS-24ST-E
24" Short, Clear Ceiling Center Panel	24" X 3'-10"; Short, translucent center panel only	CS-24ST-C
48" Short, Clear Ceiling Panel	48" W; Translucent panel; 3'-10" to 6'-10" max extension	CP-48ST
48" Short, Clear Ceiling Panel Extension	$48^{\prime\prime}$ X 1'-10"; One short, translucent extension panel only (requires two)	CS-48ST-E
48" Short, Clear Ceiling Center Panel	48" X 3'-10"; Short, translucent center panel only	CS-48ST-C
CEILING PANEL ACC		
Ceiling Filler Panel	6′-10″ to 12′-7″ ceiling filler panel sheet; 24″ panel stock included	CP-FP
Ceiling Filler Panel, Short	3'-10" to 6'-10" ceiling filler panel sheet; 24" panel stock included	CP-FPS
Support Angle	Two 82" pieces of angle stock	CP-SA
LB Support Angle Bracket	Ceiling support angle bracket for LiteBarrier	CP-LB-SAB
LB Support Angle Bracket, Show Side Clamp	Ceiling support angle bracket for LiteBarrier, Show Side Clamp (Ceiling on show side)	CP-LB-SSC
S3 Support Angle Bracket	Ceiling support angle bracket for RealWall	CP-S3-SAB
Lighting Rope Kit	33' 115VAC rope with 981 lumens per ft.	CP-LED-ROPE

Transport Cart SKU Listings

NAME	DETAILS	SKU
TRANSPORT CARTS		
Panel Cart	Carries or stores up to 14 48" LiteBarrier panels (56 lft.) or 8 42" RealWall panels (28 lft.) with 5" locking swivel casters	S1-MC
Panel Cart, HD	Carries or stores up to (14) 48" LiteBarrier panels (56 lft.) or (8) 42" RealWall panels (28 lft.) with 5" Heavy Duty Total Lock swivel casters	S1-MCHD
Accessory Cart	Carries or stores up to 9 48" LiteBarrier panels (36 lft.) or 6 42" RealWall panels (21 lft.) with 5" locking swivel casters	S1-AC
Dust Cover	Protects panels & doors while they're in storage	S1-MC-DC
Upgraded Panel Cart	Panel cart upgraded with 8" locking, swivel casters	S1-MC-C8
5" Casters	Four 5" locking, swivel casters with hardware	S1-CS5
5" Total Lock Casters	Four 5" heavy duty Total Lock swivel casters with hardware	S1-CHD-5
8" Casters	Four 8" locking, swivel casters with hardware	S1-CS8

